

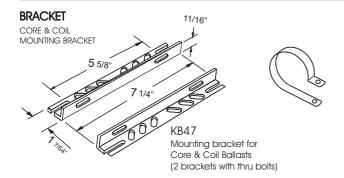
CATALOG NUMBER: E-871-W-211 FOR ONE 1000 WATT, M47 METAL HALIDE LAMP

Line Voltage	120/208/240/277V
Regulation	
Line Volts	+/-10%
Lamp Watts	+/-10%
Frequency	60 Hz
Circuit Type	CWA
Power Factor (min)	90%
Insulation Class	H(180°)
Min. Ambient Starting Temp.	-20° F or -30° C

Line Voltage (Volts)	120	208	240	277
Line Current (Amps)				
Operating	9.0	5.2	4.5	3.9
Open Circuit	5.4	3.3	2.86	2.5
Starting	6.6	3.8	3.3	2.9
Input Watts (W)	1080	1080	1080	1080
Open Circuit Voltage (V)	421	421	421	421
Drop Out Voltage (V)	60	104	120	140
UL(1029) Bench Top Rise	D	В	В	В
Recommended Fuse (Amps)	20	15	10	10

HIGH POTENTIAL TEST (VOLTS)	
1Minute	2000
2 Seconds	2500
Open Circuit Voltage Test(volts)	390-460

Short-Circuit Current Test (Amps)					
Secondary Current 5.3	- 6.2				
	;	5.7 -	3.25 -	2.80 -	2.45 -
Input Current (Amps)		7.3	4.30	3.70	3.20



C-01

MOUNTING CLIP for round case (Furnished as standard with B suffix ballast)

ORDERING INFORMATION

*** Add proper suffix to catalog number when ordering as indicated bellow:

No suffix = Core and Coil Only

B= Core and Coil, and Bracket

C=Core and Coil, and Capacitor

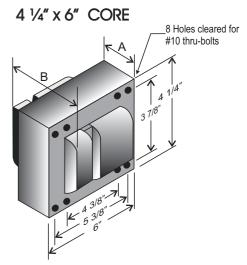
BC=Core and Coil, Capacitor and Bracket

Data is based upon tests performed by Industrias Sola Basic in a controlled environment and representative of relative performance. Actual Performance can vary depending on operating conditions. Specifications are subject to change without notice.





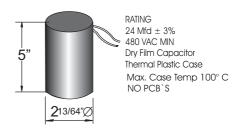




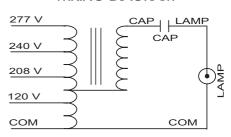
CORE AND COIL

Dimension A (inches)	2.80
Dimension B (inches)	4.90
Weight (Lbs)	21.50
Lead Lengths (inches)	12

CAPACITOR



WIRING DIAGRAM



120/208/240/277 VOLT CONNECTION