

## **CATALOG NUMBER: E-971-WDD-S0250**

## FOR ONE 250 WATT, S50 HIGH PRESSURE SODIUM LAMP

Line Voltage 120/208/240/277/480 V

Regulation

Line Volts +/-10% WITHIN TRAPEZOID Lamp Watts Frequency 60 Hz Circuit Type **CWA** Power Factor (min) 90% Insulation Class H(180°) Min. Ambient Starting Temp. -40° F or -40° C

Line Voltage (Volts)	120	208	240	277	480
Line Current (Amps)					
Operating	2.50	1.50	1.30	1.10	0.65
Open Circuit	1.65	0.96	0.80	0.75	0.40
Starting	1.61	0.95	0.81	0.70	0.40
Input Watts (W)	295	295	295	295	295
Open Circuit Voltage (V)	190	190	190	190	190
Drop Out Voltage (V)	83	147	168	187	325
UL(1029) Bench Top Rise	А	Α	Α	Α	Α
Recommended Fuse (Amps)	10	4	4	3	2

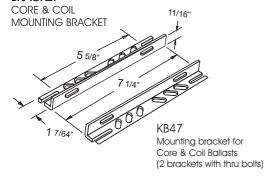
HIGH POTENTIAL TEST (VOLTS)	
1Minute	2000
2 Seconds	2500
Open Circuit Voltage Test(volts)	175-210

Short-Circuit Current Test (Amps)

Secondary Current

Input Current (Amps) $ \frac{1.37 - 0.79 - 0.69 - 0.59 - 0.35 - 0.42}{1.63  0.96  0.83  0.72  0.42} $	occordary ourient	4.0 - 4.3					
Input Current (Amps) 1.63 0.96 0.83 0.72 0.42	Input Current (Amps)		1.37 -	0.79 -	0.69 -	0.59 -	0.35 -
			1.63	0.96	0.83	0.72	0.42

#### **BRACKET**





C-01

MOUNTING CLIP for round case (Furnished as standard with B suffix ballast)



1-01

MOUNTING CLIP for oval case (Furnished as standard with B suffix ballast)

### ORDERING INFORMATION

\*\*\* Add proper suffix to catalog number when ordering as indicated bellow:

No suffix = Core and Coil Only

B= Core and Coil, and Bracket

C=Core and Coil, and Capacitor

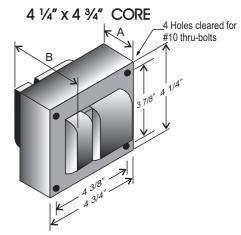
BC=Core and Coil, Capacitor and Bracket

Data is based upon tests performed by Industrias Sola Basic in a controlled environment and representative of relative performance. Actual Performance can vary depending on operating conditions. Specifications are subject to change without notice.





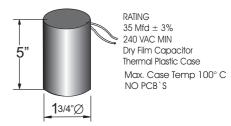




#### DE AND COL

CORE AND COIL	
Dimension A (inches)	2.00
Dimension B (inches)	4.00
Weight (Lbs)	12.80
Lead Lengths (inches)	12

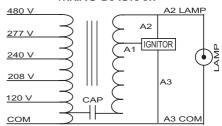
#### **CAPACITOR**



# IGNITOR 37-63-AS-6.9-N6 Ballast to Lamp Distance (BTL): 2 feet

(THERMAL PLASTIC CASE) Max. case Temp:110° C 111/64" 2 1/3 ← 1<sup>29</sup>/<sub>32</sub>"→

#### WIRING DIAGRAM



120/208/240/277/480 VOLT CONNECTION