

CATALOG NUMBER: E-SZAODD100FOR ONE 100 WATT, S54 HIGH PRESSURE SODIUM LAMP

Line Voltage 480V Regulation Line Volts +/- 5% Lamp Watts WITHIN TRAPEZOID Frequency 60 Hz Circuit Type HX-HPF Power Factor (min) 90% H(180°) Insulation Class Min. Ambient Starting Temp. -40° F or -40° C

0 1	· · · · · ·	
Line Voltage (Volts)		480
Line Current (Amps)		
Operating		0.28
Open Circuit		0.50
Starting		0.27
Input Watts (W)		128
Open Circuit Voltage (V)		120
Drop Out Voltage (V)		384
UL(1029) Bench Top Rise		Α
Recommended Fuse (Amps)		2
HIGH POTENTIAL TEST (VOLTS)		
1Minute	2000	

HIGH POTENTIAL TEST (VOLTS)

1Minute 2000
2 Seconds 2500

Open Circuit Voltage Test(volts) 110-135

Short-Circuit Current Test (Amps)
Secondary Current 2.4 - 3.0

Insert Correct (Amps) 0.20 -

Input Current (Amps)

BRACKET CORE & COIL

MOUNTING BRACKET

C-01

0.35

MOUNTING CLIP for round case (Furnished as standard with B suffix ballast)



I-01

MOUNTING CLIP for oval case (Furnished as standard with B suffix ballast)

ORDERING INFORMATION

51/2

Mounting bracket for

Core & Coil Ballasts
(1 bracket with thru bolts)

*** Add proper suffix to catalog number when ordering as indicated bellow:

No suffix = Core and Coil Only

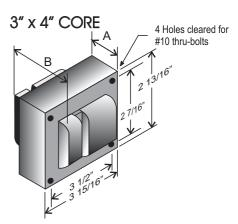
B= Core and Coil, and Bracket

C=Core and Coil, and Capacitor

BC=Core and Coil, Capacitor and Bracket

Data is based upon tests performed by Industrias Sola Basic in a controlled environment and representative of relative performance. Actual Performance can vary depending on operating conditions. Specifications are subject to change without notice.

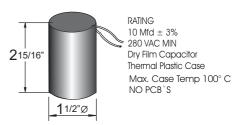




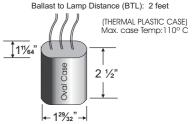
CORE AND COIL

Dimension A (inches)	2.00
Dimension B (inches)	3.40
Weight (Lbs)	6.50
Lead Lengths (inches)	12

CAPACITOR



IGNITOR 37-63-AS-9.1-N7



WIRING DIAGRAM

